AERIAL WORK PLATFORMS





Specifications

MODELS	GRC™-12	
MEASUREMENTS	Metric	US
Working height*	5.66 m	18 ft
Platform height	3.66 m	12 ft
Platform dimensions (length x width)		
Ext Platform dimensions - retracted	0.97 x 0.75 m	38 x 29.5 in
Ext Platform dimensions - extended	1.40 x 0.75 m	55 x 29.5 in
Height - stowed	1.70 m	67 in
■ Length - stowed	1.37 m	4 ft 5.75 in
(3 Width	0.80 m	2 ft 7.5 in
Ground clearance - centre	0.06 m	2.5 in

PRODUCTIVITY			
Lift capacity	227 kg	500 lbs	
Lift capacity - extension deck	113 kg	250 lbs	
Drive speed - stowed	4.0 km/h	2.5 mph	
Drive speed - raised	0.8 km/h	0.5 mph	
Gradeability**	30%	30%	
Turning radius - inside	zero	zero	
- outside	1.42 m	4 ft 7 in	
Raise / lower speed	12 / 16 sec	12 / 16 sec	
Controls	24 V DC p	24 V DC proportional	
Tyres - solid non-marking	25 x 8 x 20 cm	10 x 3 x 8 in	

POWER		
Power source	24 V (four 6 V 225 Ah batteries)	
Hydraulic system capacity	8.33 L	2.2 gal

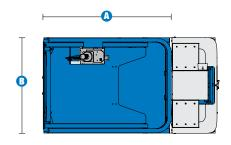
WEIGHT***		
	948 kg	2,090 lbs

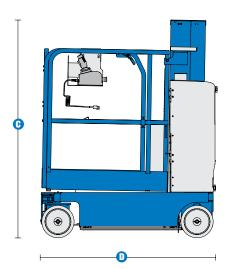
STANDARDS COMPLIANCE ANSI A92.6, CSA B354.2, CE Compliance, AS 1418.10

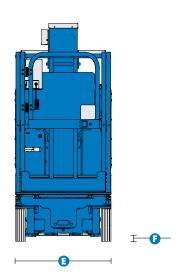
- * The metric equivalent of working height adds 2 m to platform height. U.S. adds 6 ft to platform height.

 ** Gradeability applies to driving on slopes. See operator's manual for details regarding slope rating.

 *** Weight will vary depending on options and/or country standards.







AERIAL WORK PLATFORMS

Genie® Runabout™ Contractor



Features

STANDARD FEATURES

MEASUREMENTS

GRC™-12

- 5.66 m (18 ft) working height
- 3.66 m (12 ft) platform height
- Up to 227 kg (500 lbs) lift capacity

PRODUCTIVITY

- Steel platform and extension deck with swing gate
- Auxiliary platform lowering
- Low 0.39 m (15.5 in) platform entry height
- Steel tube-in-tube mast system
- Compact base 0.75 x 1.37 m (29.5 x 53.75 in)
- Ground clearance 0.06 m (2.5 in) (stowed)
- Fully proportional lift and drive controls
- Battery charge indicator
- Onboard diagnostic system
- Work station trays
- Tilt alarm
- Zero inside turning radius
- Dual wheel brakes
- Hydraulic brake release
- Pothole protection
- Hinged rear ABS covers for easy access to all major electrical and hydraulic components
- Tie down attachment points
- Overhead crane attachment point
- Large forklift pockets access
- Non-marking solid tyres
- Dual flashing beacons
- Motion alarm
- Automotive horn
- Descent alarm

POWER

- Automatic 25 amp battery charger
- 24 V (four 6 V 225 Ah batteries)

OPTIONS & ACCESSORIES

PRODUCTIVITY

Fluorescent tube caddy

POWER OPTIONS

• 240 V power to platform



Genie Australia - Toll free number 1800 788 633

Brisbane (Head Office) 33 Kimberley Street Darra QLD 4076

74 Glendenning Road Glendenning NSW 2761 **Melbourne** 374 Hammond Road Dandenong VIC 3175

Perth 126 Sheffield Road Welshpool WA 6106 **Genie United States**

Distributed by:

18340 NE 76th Street P.O. Box 97030 Redmond, Washington 98073-9730

Effective Date: April 2012. Product specifications and prices are subject to change without notice or obligation. The photographs and/or drawings in this document are for illustrative purposes only. Refer to the appropriate Operators' Manual for instructions on the proper use of this equipment. Failure to follow the Operators Manual when using our equipment or to otherwise act irresponsibly may result in serious injury or death. The only warranty applicable to ure equipment is the standard written warranty applicable to the particular product and sale and we make no other warranty, express or implied. Products and services listed may be trademarks, service marks, or trade names of Terex Corporation, Terex South Dakota, Inc., and/or their subsidiaries in the USA and other countries. All rights reserved. Terex is a registered trademark of Terex Corporation in the USA and many other countries. ©2009 Terex Corporation.

www.genieindustries.com.au GRC-12 090327 Ver1